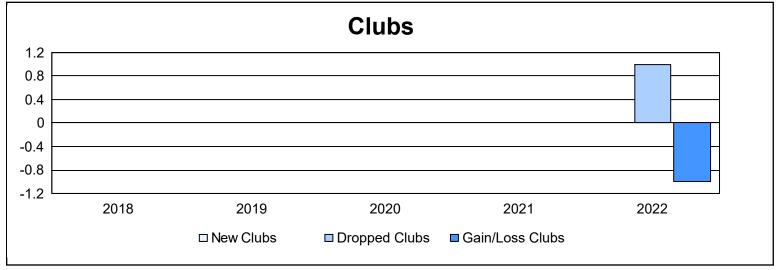
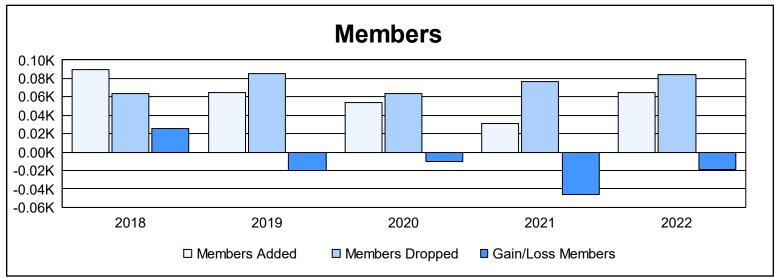
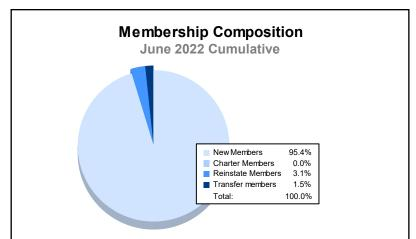
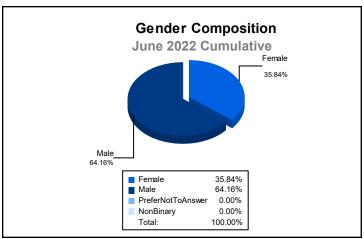
District U 3 As of June 2022 Cumulative

Year	New Clubs	Dropped Clubs	Gain/ Loss Clubs	New Members	Charter Members	Reinstate Members	Transfer Members	Total Member Added	Total Members Dropped	Gain/ Loss Members
2017-2018	0	0	0	88	0	1	1	90	64	26
2018-2019	0	0	0	60	1	2	2	65	85	-20
2019-2020	0	0	0	52	0	2	0	54	64	-10
2020-2021	0	0	0	27	0	3	1	31	77	-46
2021-2022	0	1	-1	62	0	2	1	65	84	-19
Average	0	0	0	58	0	2	1	61	75	-14









MBR0065 Page 2 of 2 8/10/2022 3:05:09PM